## **MINI ONE 2.0 SURFACE**

#### E9W625-

Finish base number Color Temperature Options

1. To build a product code in our configurator select the specify button on the base model # product page

2. To build a manual product code on this datasheet choose from the options listed below in blue font and add the suffix to the base model #

#### GENERAL

Brand: PlatekDivision: ExteriorMounting Type: SurfaceMounting Location: WallSubcategory: Wall EffectPHYSICALShape: CubeWidth (mm): 100Width (in): 3 ${}^{15}\!/_{16}$ Height (mm): 100Depth (mm): 100Height (in): 3 ${}^{15}\!/_{16}$ Depth (in): 3 ${}^{15}\!/_{16}$ Light Distribution: Asymmetric
Mounting Type: SurfaceMounting Location: WallSubcategory: Wall EffectPHYSICALShape: CubeWidth (mm): 100Width (in): $3 \frac{15}{16}$ Height (mm): 100Depth (mm): 100Height (in): $3 \frac{15}{16}$ Depth (in): $3 \frac{15}{16}$ Depth (in): $3 \frac{15}{16}$
Mounting Location: WallSubcategory: Wall EffectPHYSICALShape: CubeWidth (mm): 100Width (in): $3 \frac{15}{1_{6}}$ Height (mm): 100Depth (mm): 100Height (in): $3 \frac{15}{1_{6}}$ Depth (in): $3 \frac{15}{1_{6}}$
Subcategory: Wall Effect     PHYSICAL     Shape: Cube     Width (mm): 100     Width (in): 3 ${}^{15}\!/_{16}$ Height (mm): 100     Depth (mm): 100     Height (in): 3 ${}^{15}\!/_{16}$ Depth (in): 3 ${}^{15}\!/_{16}$
PHYSICAL     Shape: Cube     Width (mm): 100     Width (in): $3^{15}/_{16}$ Height (mm): 100     Depth (mm): 100     Height (in): $3^{15}/_{16}$ Depth (in): $3^{15}/_{16}$
Shape: Cube   Width (mm): 100   Width (in): $3^{15}/_{16}$ Height (mm): 100   Depth (mm): 100   Height (in): $3^{15}/_{16}$ Depth (in): $3^{15}/_{16}$
Width (mm): 100   Width (in): 3 ${}^{15}\!/_{16}$ Height (mm): 100   Depth (mm): 100   Height (in): 3 ${}^{15}\!/_{16}$ Depth (in): 3 ${}^{15}\!/_{16}$
Width (in): $3^{15}/_{16}$ Height (mm): 100   Depth (mm): 100   Height (in): $3^{15}/_{16}$ Depth (in): $3^{15}/_{16}$
Height (mm): 100 Depth (mm): 100 Height (in): $3_{15}^{15}$ Depth (in): $3_{15}^{15}$
Depth (mm): 100 Height (in): $3\frac{15}{16}$ Depth (in): $3\frac{15}{16}$
Height (in): $3^{15}/_{16}$ Depth (in): $3^{15}/_{16}$
Depth (in): 3 <sup>15</sup> / <sub>16</sub>
Light Distribution: Asymmetric
Screws: No visible screws
Diffuser: Serigraphed extra-clear glass
Fixture Finish: BLK / WHI / GRY / COR / ANT / BRZ
Fixture Material: Aluminum Die Cast
ELECTRICAL
Lamp Type: LED

Lamp Type: LED
Input Wattage (W): 6.8
Dimming: Non-Dimmable
Driver Included: Yes
Driver Location: Integrated
Driver Type: Constant Current - Universal
Driver Class: Class 2
Input Voltage (V): 120 - 277
Constant Current (MA): 350

#### LED Number of LEDev 1

Number of LEDs: 1
Color Temperature (°K): 2700 / 3000 / 4000
Max. Delivered Lumen (lm): 290
CRI: >90 CRI
Lamp Life (hrs): 60000
OPTICAL

### Optic°: 1 Opening

Beam Angle: Diffused

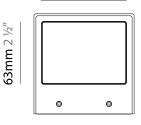
#### RATINGS AND CERTIFICATIONS

Certified By: Certified for North American Standards
IP rating: IP65
IK Rating: IK07

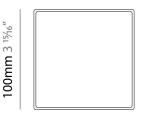
DATE			
QUANTITY			
SPECIFIER			
TYPE			
PROJECT			



#### 85mm 3 3/8"



#### 100mm 3 15/16"



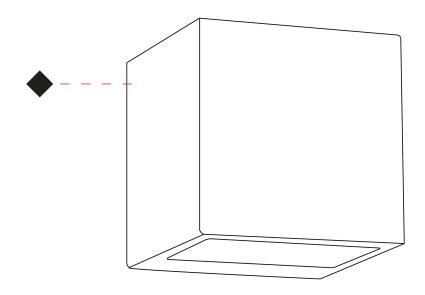
Available for International specifications by adding 'INT' at the end of the existing Model #. For assistance on 'custom' specifications, contact zteam@zaneen.com.

F



E9W625-

PROJECT			
ТҮРЕ			
SPECIFIER			
QUANTITY			
DATE			



Zaneen Group Inc. © 2024, T 1800-388-3382, F 416-247-9319, www.zaneen.com

Available for International specifications by adding 'INT' at the end of the existing Model #. For assistance on 'custom' specifications, contact zteam@zaneen.com.

Ε

## **MINI ONE 2.0 SURFACE**

#### E9W626-

Finish base number Color Temperature Options

1. To build a product code in our configurator select the specify button on the base model # product page

2. To build a manual product code on this datasheet choose from the options listed below in blue font and add the suffix to the base model #

#### GENERAL

Series: Mini One 2.0
Brand: Platek
Division: Exterior
Mounting Type: Surface
Mounting Location: Wall
Subcategory: Wall Effect
PHYSICAL
Shape: Cube
Width (mm): 100
Width (in): 3 <sup>15</sup> / <sub>16</sub>
Height (mm): 100
Depth (mm): 100
Height (in): 3 <sup>15</sup> / <sub>16</sub>
Depth (in): 3 <sup>15</sup> / <sub>16</sub>
Light Distribution: Asymmetric
Screws: No visible screws
Diffuser: Serigraphed extra-clear glass
Fixture Finish: BLK / WHI / GRY / COR / ANT / BRZ
Fixture Material: Aluminum Die Cast
ELECTRICAL

Lamp Type: LED
Input Wattage (W): 7.6
Dimming: Non-Dimmable
Driver Included: Yes
Driver Location: Integrated
Driver Type: Constant Current - Universal
Driver Class: Class 2
Input Voltage (V): 120 - 277
Constant Current (MA): 350

#### LED ы. . .

Number of LEDs: 4	
Color Temperature (°K): 2700 / 3000 / 4000	
Max. Delivered Lumen (lm): 580	
CRI: >90 CRI	
Lamp Life (hrs): 60000	
OPTICAL	
Beam Angle: Diffused	

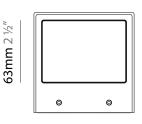
#### RATINGS AND CERTIFICATIONS

Certified By: Certified for North American Standards
IP rating: IP65
IK Rating: IK07

PROJECT			
ТҮРЕ			
SPECIFIER			
QUANTITY			
DATE			



#### 85mm 3 3/8"



#### 100mm 3 15/16"



Zaneen Group Inc. © 2024, T 1800-388-3382, F 416-247-9319, www.zaneen.com

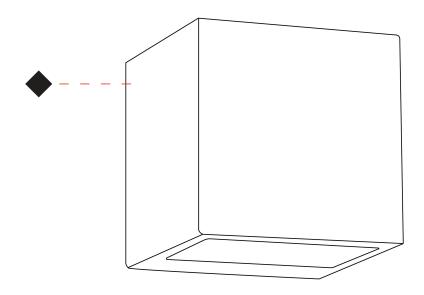
Available for International specifications by adding 'INT' at the end of the existing Model #. For assistance on 'custom' specifications, contact zteam@zaneen.com.

F



E9W626-

PROJECT			
ТҮРЕ			
SPECIFIER			
QUANTITY			
DATE			



Zaneen Group Inc. © 2024, T 1800-388-3382, F 416-247-9319, www.zaneen.com

Available for International specifications by adding 'INT' at the end of the existing Model #. For assistance on 'custom' specifications, contact zteam@zaneen.com.

Ε

## **MINI ONE 2.0 SURFACE**

#### E9W628-

Finish base number Color Temperature Options

1. To build a product code in our configurator select the specify button on the base model # product page

2. To build a manual product code on this datasheet choose from the options listed below in blue font and add the suffix to the base model #

#### GENERAL

Series: Mini One 2.0
Brand: Platek
Division: Exterior
Mounting Type: Surface
Mounting Location: Wall
Subcategory: Wall Effect
PHYSICAL
Shape: Cube
Width (mm): 100
Width (in): 3 <sup>15</sup> / <sub>16</sub>
Height (mm): 100
Depth (mm): 100
Height (in): 3 <sup>15</sup> / <sub>16</sub>
Depth (in): 3 <sup>15</sup> / <sub>16</sub>
Light Distribution: Asymmetric
Screws: No visible screws
Diffuser: Serigraphed extra-clear glass
Fixture Finish: BLK / WHI / GRY / COR / ANT / BRZ
Fixture Material: Aluminum Die Cast
ELECTRICAL
Lamp Type: LED

Lamp Type: LED
Input Wattage (W): 11
Dimming: Non-Dimmable
Driver Included: No
Driver Location: Remote
Driver Type: Constant Current - 120Vac
Driver Class: Class 2
Input Voltage (V): 120 - 277
Constant Current (MA): 700

#### LED Number of LEDG 2

Number of LEDS: 2	
Color Temperature (°K): 2700 / 3000 / 4000	
Max. Delivered Lumen (lm): 240	
CRI: >90 CRI	
Lamp Life (hrs): 60000	
OPTICAL	
Optic <sup>°</sup> : 60	

#### Beam Angle: Diffused

#### RATINGS AND CERTIFICATIONS

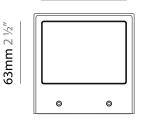
Certified By: Certified for North American Standards
IP rating: IP65
IK Rating: IK07

-----

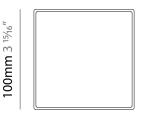
DATE	 		
QUANTITY			
SPECIFIER			
TYPE			
PROJECT			



#### 85mm 3 3/8"



#### 100mm 3 15/16"



Zaneen Group Inc. © 2024, T 1800-388-3382, F 416-247-9319, www.zaneen.com

Available for International specifications by adding 'INT' at the end of the existing Model #. For assistance on 'custom' specifications, contact zteam@zaneen.com.

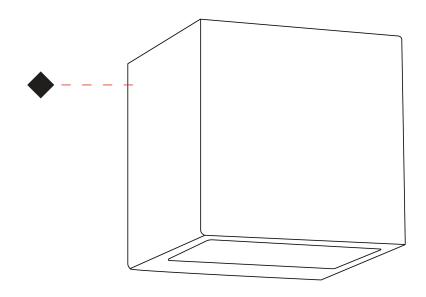
F



E9W628-

PROJECT

PROJECT			
TYPE			
SPECIFIER			
QUANTITY			
DATE			



Available for International specifications by adding 'INT' at the end of the existing Model #. For assistance on 'custom' specifications, contact zteam@zaneen.com. In a constant effort to supply the best product, we reserve the right to change specifications or materials without notice. The most recent specification sheets are found at zaneen.com

Ε

## **MINI ONE 2.0 SURFACE**

#### E9W629-

Finish base number Color Temperature Options

1. To build a product code in our configurator select the specify button on the base model # product page

2. To build a manual product code on this datasheet choose from the options listed below in blue font and add the suffix to the base model #

#### GENERAL

Series: Mini One 2.0
Brand: Platek
Division: Exterior
Mounting Type: Surface
Mounting Location: Wall
Subcategory: Wall Effect
PHYSICAL
Shape: Cube
Width (mm): 100
Width (in): 3 <sup>15</sup> / <sub>16</sub>
Height (mm): 100
Depth (mm): 100
Height (in): 3 <sup>15</sup> / <sub>16</sub>
Depth (in): 3 <sup>15</sup> / <sub>16</sub>
Light Distribution: Asymmetric
Screws: No visible screws
Diffuser: Serigraphed extra-clear glass
Fixture Finish: BLK / WHI / GRY / COR / ANT / BRZ
Fixture Material: Aluminum Die Cast
ELECTRICAL
Lamp Type: LED

Lamp Type: LED
Input Wattage (W): 11
Dimming: Non-Dimmable
Driver Included: No
Driver Location: Remote
Driver Type: Constant Current - 120Vac
Driver Class: Class 2
Input Voltage (V): 120 - 277
Constant Current (MA): 700

#### LED Number of LEDG 2

Number of LEDS: 2	
Color Temperature (°K): 2700 / 3000 / 4000	
Max. Delivered Lumen (lm): 480	
CRI: >90 CRI	
Lamp Life (hrs): 60000	
OPTICAL	
Optic°: 60	

#### Beam Angle: Diffused

#### **RATINGS AND CERTIFICATIONS**


Certified By: Certified for North American Standards
IP rating: IP65
IK Rating: IK07

-----


PROJECT			
TYPE			
SPECIFIER			
QUANTITY			
DATE			



#### 85mm 3 3/8"



#### 100mm 3 15/16"



Zaneen Group Inc. © 2024, T 1800-388-3382, F 416-247-9319, www.zaneen.com

Available for International specifications by adding 'INT' at the end of the existing Model #. For assistance on 'custom' specifications, contact zteam@zaneen.com.


F



E9W629-

PROJECT

PROJECT			
TYPE			
SPECIFIER			
QUANTITY			
DATE			



Zaneen Group Inc. © 2024, T 1800-388-3382, F 416-247-9319, www.zaneen.com

Available for International specifications by adding 'INT' at the end of the existing Model #. For assistance on 'custom' specifications, contact zteam@zaneen.com. In a constant effort to supply the best product, we reserve the right to change specifications or materials without notice. The most recent specification sheets are found at zaneen.com


Ε



## **MINI ONE 2.0**

PROJECT			
TYPE	 	 	
SPECIFIER			
QUANTITY	 	 	
DATE	 	 	

#### **Fixture Finish**



Digital: Not all screens are calibrated the same, and therefore, colors will appear differently between screens. Physical: When texture is involved, there will be variations in color, character and tone within a product series and between product families.

Е

Available for International specifications by adding 'INT' at the end of the existing Model #. For assistance on 'custom' specifications, contact zteam@zaneen.com. In a constant effort to supply the best product, we reserve the right to change specifications or materials without notice. The most recent specification sheets are found at zaneen.com

Page 9/10



## MINI ONE 2.0

PROJECT

PROJEC

TYPE SPECIFIER

QUANTITY

DATE

### LEGEND

_					
↓_	floor-mounted	¥	pivotable	$\circledast$	special LED (upon request) RGB, RGBW, tunable, gold+, meat+, art+, fashion+
$\overline{}$	wall and ceiling: recessed and surface mounted	C	rotating	0	warm dim / natural dimming LED
$\uparrow$	ceiling-mounted and wall-mounted	Œ	illuminate tilted	Ø	rechargeable battery powered
$\rightarrow$	wall-mounted	T	color of suspension cable	1111 1140	fixture with natural vivid LED (upon request)
Y	omni-directional light distribution		length of suspension cable	CRI	color rendering index
Ä	direct light distribution	Δ	reflector degree selection	€К	color temperature
	direct/indirect light distribution	s s	super spot	LM	lumen (luminous flux)
Y	indirect light distribution	*	lens		efficacy (lumens per watt)
	asymmetric light distribution	$\bigotimes$	lens pack	UGR	Unified Glare Rating (UGR) range from 5-40
$\mathbf{X}$	aura light distribution	0	shine ring	3	marine grade (AISI 316 stainless steel)
R	round wall or ceiling cut-out	$\odot$	integrated shine ring with diffuser	٢	walk on
5	square wall or ceiling cut-out	Ċ	free individual colors 01-29	۲	drive on
d d	the supplied jig specifies the cutout dimensions	ů).	individual colors: 00 (free of charge), 01-25 (extra charge)	<b>B</b> SC	Dark Sky Compliance
(++) M+	minimum distance (meters) lamp - object	۲	luminaire part to be colored (F1)	Ġ	Americans with Disabilities Act (less than 4" off the wall located between 27"-84" from floor)
£	recessed depth		luminaire part to be colored (F2)		lamp protected against explosion
[↓	ceiling thickness in mm		luminaire part to be colored (F3)		blown glass using traditional methods by master glass blower
	ceiling thickness selection		luminaire part to be colored (F4)	ۥ	acoustic material
	dimmable DP (phase), DV (0-10V), DD (dali), DS (step-dim)		luminaire part to be colored (F5)		protection class I, protection insulation
<b>~</b>	included or excluded LED driver/transformer/ control gear		color of 3-circuit adaptor		protection class II, protection insulation
Y	separately switchable	$\odot$	indirect diffuser		ETL Certified to UL and CSA Standards
シリ	sensor	D	direct diffuser	c (UL) us	UL Certified to UL and CSA Standards
(.)»	remote control	$\odot$	ball-proof (upon request)	œ.	CSA Certified to UL and CSA Standards
2	available upon request	U	accessory	2	Certified for North American Standards

### **IP RATING**

IP20	protected against ingress of solid bodies greater than 12.5mm (finger)
IP33	protected against ingress of solid bodies greater than 2.5mm protected against sprays of water up to 60 degrees from the vertical (rain)
IP40	protected against ingress of solid bodies greater than 1mm (wire) no protection against the ingress of moisture
IP43	protected against ingress of solid bodies greater than 1mm (wire) protected against sprays of water up to 60 degrees from the vertical (rain)
IP44	protected against ingress of solid bodies greater than 1mm (wire) protected against water splashed from all directions
IP54	protected against limited ingress of dust (wet rooms/covered outdoor areas) protected against water splashed from all directions
1965	protected against ingress of dust protected against jets of water
IP66	protected against ingress of dust protected against powerful jets of water or heavy seas
IP67	protected against ingress of dust protected against immersion of water between 15cm - 1m for 30 minutes
IP68	protected against ingress of dust protected against immersion of water under pressure for long periods

### **IK RATING**

КО1	protected against 0.14 joules impact (equivalent to 0.25kg mass dropped from 56mm above the surface)
IK02	protected against 0.2 joules impact (equivalent to 0.25kg mass dropped from 80mm above the surface)
КОЗ	protected against 0.35 joules impact (equivalent to 0.25kg mass dropped from 140mm above the surface)
IK04	protected against 0.5 joules impact (equivalent to 0.25kg mass dropped from 200mm above the surface)
КО5	protected against 0.7 joules impact (equivalent to 0.25kg mass dropped from 280mm above the surface)
КОб	protected against 1 joules impact (equivalent to 0.25kg mass dropped from 400mm above the surface)
IK07	protected against 2 joules impact (equivalent to 0.5kg mass dropped from 400mm above the surface)
КОВ	protected against 5 joules impact (equivalent to 1.7kg mass dropped from 300mm above the surface)
IK09	protected against 10 joules impact (equivalent to 5.0kg mass dropped from 200mm above the surface)
IK10	protected against 20 joules impact (equivalent to 5.0kg mass dropped from 400mm above the surface)